Impact of the COVID-19 pandemic on the data we publish

Due to the impact of the COVID-19 pandemic, most exams and assessments did not take place in 2019/20 or 2020/21. As a result of this, the government announced that it would not publish school or college level results data in autumn 2020 or autumn 2021.

Information on what this means for the way school and college accountability will operate for 2019/20, 2020/21 and 2021/22 can be found here (https://www.gov.uk/government/publications/coronavirus-covid-19-school-and-college-performance-measures).

Queensgate Foundation Primary (URN: 136008) **Key stage 2**

This is revised data for 2018/19.

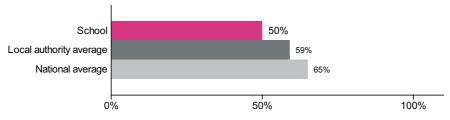
Progress in reading, writing and maths

Reading	Writing	Maths
Number of pupils = 49	Number of pupils = 51	Number of pupils = 49
Pupils with adjusted scores = 0	Pupils with adjusted scores = 0	Pupils with adjusted scores = 0
Average -0.35	Average 0.73	Average 0.66

Reading, writing and maths combined

Percentage of pupils achieving the expected standard or higher

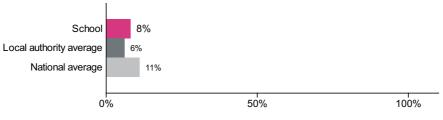
Number of pupils = 52



Percentage achieving the expected standard or higher

Percentage of pupils achieving the higher standard

Number of pupils = 52

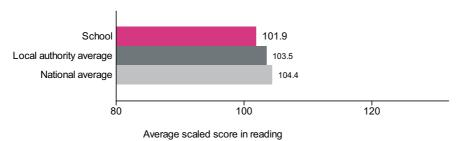


Percentage achieving the higher standard

Average scaled score in:

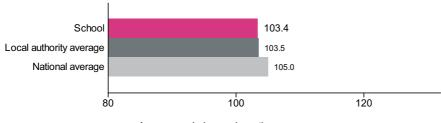
Reading

Number of pupils = 52



Maths

Number of pupils = 52



Average scaled score in maths